

April 1, 2025

Exhibit 1: PL Universe

Companies	Rating	CMP (Rs)	TP (Rs)
ACC	BUY	1,945	2,878
Ambuja Cement	BUY	538	628
Dalmia Bharat	Acc	1,822	1,988
Nuvoco Vistas Corporation	Hold	307	339
Shree Cement	Hold	30,546	26,190
Ultratech Cement	Buy	11,481	12,303

Source: PL Acc=Accumulate

Cement

Monthly Update

Strong demand, but pricing stagnates on yearend volume push

Quick Pointers:

- Cement prices improved in North and East markets by Rs5-8/bag, but declined by Rs4-6/bag MoM in South and West. Thus, all-India average price remained flattish MoM at Rs352/bag due to year-end volume push.
- Price hike of Rs10-15/bag is expected across regions in Apr'25 amid strong demand across regions.

We interacted with cement dealers across regions to assess the cement demand and pricing scenario. Our discussions indicated that demand was strong in Mar'25 and has been on an upward trend since late Dec'24. However, prices declined in a few regions in Mar'25, primarily due to dealers pushing volumes to meet year-end targets. Among key markets, Ahmedabad, Bhopal and Hyderabad saw a price decline of Rs10/bag, while prices remained unchanged in Jaipur, Chennai and Mumbai. In contrast, Delhi, Patna, Kolkata and Lucknow witnessed a price hike of ~Rs10/bag. As a result, all-India average price remained largely flat MoM at Rs352/bag. Looking ahead, with expectations of strong demand, prices are anticipated to rise by Rs10-15/bag across regions.

The quarter witnessed strong demand across regions, driven by private builders and retailers. Growing real estate market activities and increased government-led infrastructure activities are expected to sustain cement demand in the near term. With the monsoon still 2 months away, cement companies could benefit from this seasonally strong period for the sector. However, cost curve is also expected to rise with pet coke prices inching up ~15% QoQ and companies would need price hikes to maintain margins, although intense competition may restrict the same. We expect strong QoQ uptick in average NSR for cement companies focused on North, West and Central markets. Eastern region prices have improved from the lows of Nov'24, but sustenance would be a key amid increasing capacities from companies. Top picks: UTCEM & ACEM.

Northern region

Prices in **Delhi** increased by Rs5-10/bag, with UTCEM selling for ~Rs355/bag due to an uptick in demand. Demand is gradually picking up, driven by increased infrastructure activities following the lifting of GRAP-3 restrictions imposed earlier amid rising pollution. With expectations of growing demand, prices are anticipated to rise further in Apr.

In contrast, **Jaipur** prices remained flat MoM due to volume push at discounted prices to meet year-end targets by dealers amidst stable demand, leading to an improvement in sales. Due to intense competition, pricing continues to remain a concern in the near term. Dealers in Jaipur saw their sales improve by more than

Tushar Chaudhari

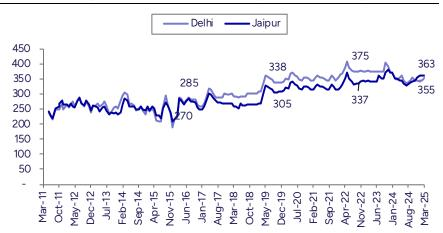
tusharchaudhari@plindia.com | 91-22-663222391

Satvam Kesarwani

satyamkesarwani@plindia.com | 91-22-66322218

15-20% MoM, primarily driven by private builders, farmers, and the IHB segment. Improvement is also visible due to government infrastructure projects.

Exhibit 2: Average cement price in Northern region up by Rs5/bag

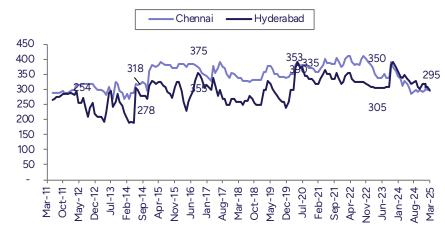


Source: PL

Southern region

Prices in **Chennai** remained flat MoM at ~Rs298/bag. Demand was slightly better in Mar, driven by customers taking advantage of lower year-end prices. With increased visibility of government projects (post recent state budget) in the coming months, demand is expected to improve further and a price hike of Rs10-15/bag is anticipated by dealers.

Exhibit 3: Southern region prices witness 2% decline MoM led by AP and TG



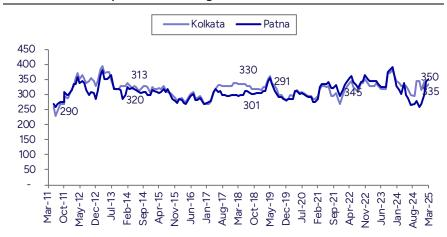
Source: PL

In contrast, **Hyderabad** saw a price decline of ~Rs10/bag, due to the year-end target push and competitive market conditions. Andhra Pradesh government's HYDRAA initiative continues to pose a challenge for the public in building new projects due to significant due diligence requirements. According to dealers, cement prices in Andhra Pradesh and Telangana are expected to increase by Rs30-50/bag in 2 phases as demand is expected to improve.

Eastern region

Patna market witnessed a price hike of ~Rs10/bag to ~Rs350/bag in Mar, though dealers facing pressure to meet year-end targets amid lower demand, are selling bulk orders at discounted prices to boost sales. Another price hike of Rs5-10/bag is expected in Apr. The story is no different in **Kolkata**, with a price hike of ~Rs10/bag already implemented and another ~Rs5/bag increase expected in Apr. However, demand remains under pressure despite Q4 being a seasonally strong quarter.

Exhibit 4: Prices improve after hitting lows of Rs290 in Nov'24

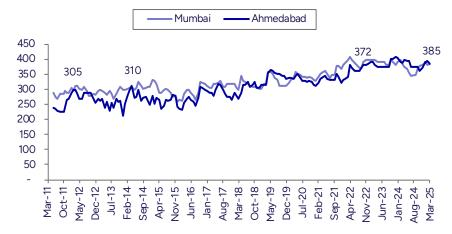


Source: PL

Western region

In **Ahmedabad**, bulk orders increased due to the year-end discounts offered to customers, positively impacting demand but leading to a price decline of ~Rs10/bag. Dealers expect Apr to be a strong month with prices anticipated to improve by Rs10-15/bag. Prices in **Mumbai** remained flat due to intense competition among brands, preventing any upward movement. Demand has been strong, driven by the growing property market. With a stable real estate sector and ongoing government projects, prices are expected to rise by Rs10-15/bag in Apr.

Exhibit 5: Western region prices decline by ~Rs4/bag on year-end volume push

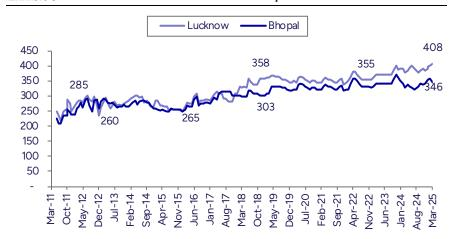


Source: PL

Central region

Cement prices in **Lucknow** increased by ~Rs10/bag MoM to Rs408/bag due to seasonal factors and a raw material shortage caused by the Mahakumbh. This hike has been well accepted by the market. However, demand declined during Holi after remaining strong until mid-Mar. In the near term, both pricing and demand may remain stagnant due to the wheat harvesting season, which is expected to lead to temporary labor shortage.

Exhibit 6: Prices remain flat MoM due to volume push amid stable demand

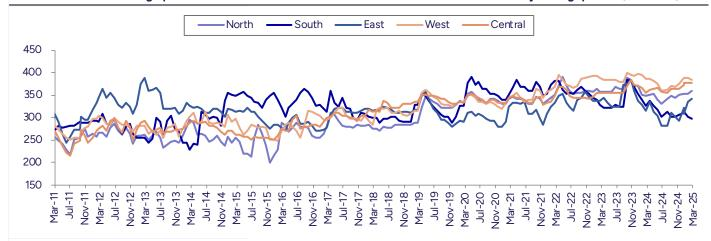


Source: PL

In contrast, prices in **Bhopal** declined by ~Rs10/bag MoM to Rs346/bag due to year-end target closing pressure and the impact of Holi. Similar to Lucknow, demand remained strong until mid-Mar. In the near term, demand may be affected until the wheat harvesting season concludes in Apr, after which a price hike of Rs10-20/bag is expected.

All-India pricing

Exhibit 7: All-India average price increase 3% QoQ in Q4FY25 amid stable demand in seasonally strong quarter (flat MoM)



Source: PL

April 1, 2025 4



Exhibit 8: Region wise pricing details

	North	South	East	West	Central	All India
Jun-23	358	323	323	384	356	349
Jul-23	368	328	323	384	356	352
Aug-23	363	325	323	379	356	349
Sep-23	363	325	373	379	356	359
Oct-23	388	385	375	400	370	384
Nov-23	385	383	385	395	385	387
Dec-23	372	368	360	394	374	373
Jan-24	370	353	338	398	370	366
Feb-24	350	339	328	395	366	355
Mar-24	349	325	316	386	354	346
Apr-24	350	337	335	386	362	354
May-24	353	327	313	382	363	348
Jun-24	339	316	304	376	366	340
Jul-24	331	301	283	360	357	326
Aug-24	341	313	282	362	355	330
Sep-24	349	302	312	371	364	339
Oct-24	345	301	303	369	364	336
Nov-24	350	306	293	376	364	338
Dec-24	353	310	321	389	374	349
Jan-25	354	314	308	388	377	348
Feb-25	354	303	335	388	378	352
Mar-25	359	296	343	384	377	352

Source: Company, PL

April 1, 2025 5

Exhibit 9: Valuation Summary

Company Names S/C		Dating CMD (Da)		(D-) TP	MCap	Sales (Rs bn)			EBITDA (Rs bn)			PAT (Rs bn)			EPS (Rs)			RoE (%)				PE (x)														
Company Names S/C	3/0	Kating	CMP (RS)	(Rs)	(Rs)	(Rs)	(Rs)	(Rs)	(Rs)	(Rs)	(Rs)	(Rs bn)	FY24	FY25E	FY26E	FY27E	FY24	FY25E	FY26E	FY27E	FY24	FY25E	FY26E	FY27E	FY24	FY25E	FY26E	FY27E	FY24	FY25E	FY26E	FY27E	FY24	FY25E	FY26E	FY27E
ACC	С	BUY	1,945	2,878	365.6	199.6	198.1	217.9	231.3	30.6	24.6	31.0	35.0	24.3	16.5	19.3	21.3	129.3	87.8	102.5	113.1	16.0	9.7	10.4	10.5	15.0	22.2	19.0	17.2							
Ambuja Cement	С	BUY	538	628	1,326.0	331.6	337.3	432.9	478.1	64.0	51.1	95.0	109.9	32.9	25.9	45.6	46.8	15.0	10.5	18.5	19.0	9.0	5.5	8.3	7.9	35.9	51.2	29.1	28.4							
Dalmia Bharat	С	Acc	1,822	1,988	341.6	146.9	149.7	171.4	196.2	26.4	25.2	32.6	38.3	7.7	6.8	11.6	14.1	41.1	36.4	61.7	75.1	4.8	4.1	6.6	7.6	44.3	50.1	29.5	24.2							
Nuvoco Vistas Corporation	С	Hold	307	339	109.7	107.3	104.8	118.7	126.4	16.2	13.1	17.1	19.7	1.3	-0.1	3.1	5.3	3.6	-0.4	8.6	14.7	1.4	-0.1	3.3	5.5	85.7	####	35.9	20.9							
Shree Cement	С	Hold	30,546	26,190	1,102.1	202.5	191.6	218.1	250.4	42.4	37.0	47.0	59.0	24.0	10.0	19.6	22.4	664.0	276.4	544.3	622.0	12.2	4.7	8.9	9.4	46.0	110.5	56.1	49.1							
Ultratech Cement	С	Buy	11,481	12,303	3,383.0	709.1	738.1	910.9	1,018.3	129.7	130.8	187.9	218.4	70.1	69.8	107.4	128.1	242.6	236.7	364.5	434.7	12.2	11.1	15.5	16.3	47.3	48.5	31.5	26.4							
Source: Com	nany	· PI		S=St	andalor	ne / C=	Consol	lidated	/ Acc=	Accu	mulati	٥																								

Source: Company, PL



Analyst Coverage Universe

Sr. No.	Company Name	Rating	TP (Rs)	Share Price (Rs)		
1	ACC	BUY	2,878	2,001		
2	Ambuja Cement	BUY	628	522		
3	Dalmia Bharat	Accumulate	1,988	1,799		
4	Hindalco Industries	BUY	804	702		
5	Jindal Stainless	Accumulate	715	626		
6	Jindal Steel & Power	Accumulate	847	792		
7	JSW Steel	Hold	919	932		
8	National Aluminium Co.	Accumulate	205	183		
9	NMDC	Accumulate	70	64		
10	Nuvoco Vistas Corporation	Hold	339	353		
11	Shree Cement	Hold	26,190	27,796		
12	Steel Authority of India	Hold	107	106		
13	Tata Steel	Accumulate	145	129		
14	Ultratech Cement	BUY	12,303	10,128		

PL's Recommendation Nomenclature

 Buy
 : > 15%

 Accumulate
 : 5% to 15%

 Hold
 : +5% to -5%

 Reduce
 : -5% to -15%

 Sell
 : < -15%</td>

Not Rated (NR) : No specific call on the stock
Under Review (UR) : Rating likely to change shortly

April 1, 2025 7



ANALYST CERTIFICATION

(Indian Clients)

We/I Mr. Tushar Chaudhari- MMS-Finance, Mr. Satyam Kesarwani- BFM, Passed CFA Level I Research Analysts, authors and the names subscribed to this report, hereby certify that all of the views expressed in this research report accurately reflect our views about the subject issuer(s) or securities. We also certify that no part of our compensation was, is, or will be directly or indirectly related to the specific recommendation(s) or view(s) in this report.

(US Clients)

The research analysts, with respect to each issuer and its securities covered by them in this research report, certify that: All of the views expressed in this research report accurately reflect his or her or their personal views about all of the issuers and their securities; and No part of his or her or their compensation was, is or will be directly related to the specific recommendation or views expressed in this research report.

DISCLAIMER

Indian Clients

Prabhudas Lilladher Pvt. Ltd, Mumbai, India (hereinafter referred to as "PL") is engaged in the business of Stock Broking, Portfolio Manager, Depository Participant and distribution for third party financial products. PL is a subsidiary of Prabhudas Lilladher Advisory Services Pvt Ltd. which has its various subsidiaries engaged in business of commodity broking, investment banking, financial services (margin funding) and distribution of third party financial/other products, details in respect of which are available at www.plindia.com.

This document has been prepared by the Research Division of PL and is meant for use by the recipient only as information and is not for circulation. This document is not to be reported or copied or made available to others without prior permission of PL. It should not be considered or taken as an offer to sell or a solicitation to buy or sell any security.

The information contained in this report has been obtained from sources that are considered to be reliable. However, PL has not independently verified the accuracy or completeness of the same. Neither PL nor any of its affiliates, its directors or its employees accepts any responsibility of whatsoever nature for the information, statements and opinion given, made available or expressed herein or for any omission therein.

Recipients of this report should be aware that past performance is not necessarily a guide to future performance and value of investments can go down as well. The suitability or otherwise of any investments will depend upon the recipient's particular circumstances and, in case of doubt, advice should be sought from an independent expert/advisor.

Either PL or its affiliates or its directors or its employees or its representatives or its clients or their relatives may have position(s), make market, act as principal or engage in transactions of securities of companies referred to in this report and they may have used the research material prior to publication.

PL may from time to time solicit or perform investment banking or other services for any company mentioned in this document.

PL is a registered with SEBI under the SEBI (Research Analysts) Regulation, 2014 and having registration number INH000000271.

PL submits that no material disciplinary action has been taken on us by any Regulatory Authority impacting Equity Research Analysis activities.

PL or its research analysts or its associates or his relatives do not have any financial interest in the subject company.

PL or its research analysts or its associates or his relatives do not have actual/beneficial ownership of one per cent or more securities of the subject company at the end of the month immediately preceding the date of publication of the research report.

PL or its research analysts or its associates or his relatives do not have any material conflict of interest at the time of publication of the research report.

PL or its associates might have received compensation from the subject company in the past twelve months.

PL or its associates might have managed or co-managed public offering of securities for the subject company in the past twelve months or mandated by the subject company for any other assignment in the past twelve months.

PL or its associates might have received any compensation for investment banking or merchant banking or brokerage services from the subject company in the past twelve months.

PL or its associates might have received any compensation for products or services other than investment banking or merchant banking or brokerage services from the subject company in the past twelve months

PL or its associates might have received any compensation or other benefits from the subject company or third party in connection with the research report.

PL encourages independence in research report preparation and strives to minimize conflict in preparation of research report. PL or its analysts did not receive any compensation or other benefits from the subject Company or third party in connection with the preparation of the research report. PL or its Research Analysts do not have any material conflict of interest at the time of publication of this report.

It is confirmed that Mr. Tushar Chaudhari- MMS-Finance, Mr. Satyam Kesarwani- BFM, Passed CFA Level I Research Analysts of this report have not received any compensation from the companies mentioned in the report in the preceding twelve months

Compensation of our Research Analysts is not based on any specific merchant banking, investment banking or brokerage service transactions.

The Research analysts for this report certifies that all of the views expressed in this report accurately reflect his or her personal views about the subject company or companies and its or their securities, and no part of his or her compensation was, is or will be, directly or indirectly related to specific recommendations or views expressed in this report.

The research analysts for this report has not served as an officer, director or employee of the subject company PL or its research analysts have not engaged in market making activity for the subject company

Our sales people, traders, and other professionals or affiliates may provide oral or written market commentary or trading strategies to our clients that reflect opinions that are contrary to the opinions expressed herein, and our proprietary trading and investing businesses may make investment decisions that are inconsistent with the recommendations expressed herein. In reviewing these materials, you should be aware that any or all of the foregoing, among other things, may give rise to real or potential conflicts of interest.

PL and its associates, their directors and employees may (a) from time to time, have a long or short position in, and buy or sell the securities of the subject company or (b) be engaged in any other transaction involving such securities and earn brokerage or other compensation or act as a market maker in the financial instruments of the subject company or act as an advisor or lender/borrower to the subject company or may have any other potential conflict of interests with respect to any recommendation and other related information and opinions.

US Clients

This research report is a product of Prabhudas Lilladher Pvt. Ltd., which is the employer of the research analyst(s) who has prepared the research report. The research analyst(s) preparing the research report is/are resident outside the United States (U.S.) and are not associated persons of any U.S. regulated broker-dealer and therefore the analyst(s) is/are not subject to supervision by a U.S. broker-dealer, and is/are not required to satisfy the regulatory licensing requirements of FINRA or required to otherwise comply with U.S. rules or regulations regarding, among other things, communications with a subject company, public appearances and trading securities held by a research analyst account.

This report is intended for distribution by Prabhudas Lilladher Pvt. Ltd. only to "Major Institutional Investors" as defined by Rule 15a-6(b)(4) of the U.S. Securities and Exchange Act, 1934 (the Exchange Act) and interpretations thereof by U.S. Securities and Exchange Commission (SEC) in reliance on Rule 15a 6(a)(2). If the recipient of this report is not a Major Institutional Investor as specified above, then it should not act upon this report and return the same to the sender. Further, this report may not be copied, duplicated and/or transmitted onward to any U.S. person, which is not the Major Institutional Investor.

In reliance on the exemption from registration provided by Rule 15a-6 of the Exchange Act and interpretations thereof by the SEC in order to conduct certain business with Major Institutional Investors, Prabhudas Lilladher Pvt. Ltd. has entered into an agreement with a U.S. registered broker-dealer, Marco Polo Securities Inc. ("Marco Polo").

 $Transactions in securities \ discussed in \ this \ research \ report \ should \ be \ effected \ through \ Marco \ Polo \ or \ another \ U.S. \ registered \ broker \ dealer.$

Prabhudas Lilladher Pvt. Ltd.

3rd Floor, Sadhana House, 570, P. B. Marg, Worli, Mumbai-400 018, India | Tel: (91 22) 6632 2222 Fax: (91 22) 6632 2209

www.plindia.com